RIO STOCK TRADING USD

1 November 2022

The state of the s

MANAGER COMMENTS

RIO Stock Trading USD has outperformed this month, up 4.21%. As we entered the final week, things got interesting, speculation that the Fed could pull back from its aggressive interest rate hike policy had driven many to buy into the market. I sold into this rally banking gains as the Dow recorded its biggest monthly percentage gain since January 1976. Taking profits ahead of the Fed meeting is just common sense, since, in my opinion, another rate hike of 0.50% or more is likely to be announced on Wednesday.

Statistics are saying there are very few equity-based investments which have made money this year. RIO Stock Trading has fared considerably better than most in 2022 as demonstrated by its net return year to date of 16.61%. The account has also performed well over the one- and two-year periods, recording 19.42% and 62.87% respectively. The risk-reward ratio analysed over the two years is also impressive and above average.

INVESTMENT OBJECTIVE

RIO Stock Trading USD is for the seasoned and experienced investor only; ideally an investor who already has a sizeable portfolio. It is not suitable for, nor aimed at, novice investors. The product was created at the request of members who have portfolios with The RIO Club valued in excess of \$2 million.

This is a very high-risk investment which is focused predominately on equities; it is designed for those who can accept a higher degree of risk in exchange for the possibility of a higher return. Given that it is a higher risk product, it is not for those looking for a simple steady or constant return; it is in fact expected and accepted that an investment of this nature would be very likely to see volatility.

The above being so, RIO Stock Trading USD is not for a cautious investor, nor is it for members who cannot accept the potentially substantial swings in the value of their investment. The aggressive trading could substantially reward the right type of member; a person who is ready to accept additional risks.

INFORMATION

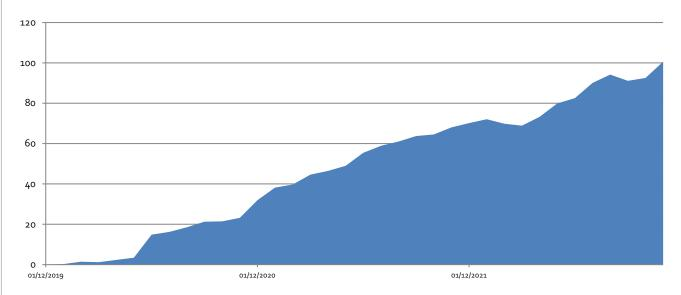
| NAV | 200.62 |
|----------------------|---------------|
| Launch Date | December 2019 |
| Investment Manager | William Gray |
| Currency | USD |
| Minimum Investment | 10,000 |
| Establishment Charge | 700 |
| Administration Fee | 0.25% pa |
| Performance Fee | 5.00% |
| Dealing Frequency | Monthly |
| | |

INVESTMENT MANAGER

RIO's Investment Manager has vast experience having designed , launched and managed several Government licensed mutual funds over the past two decades. He has actively traded stocks, bonds, currencies and commodities with some degree of accuracy. A proven track record combined with all the advantages of an experienced multi asset fund manager.

| PERFORMANCE | YTD | 1m | 6m | 1Yr | 2Yr | 3Yr | 5Yr | S/L |
|-------------|-------|------|-------|-------|-------|-----|-----|--------|
| | 16.61 | 4.21 | 11.51 | 19.42 | 62.87 | - | - | 100.62 |

CUMMULATIVE PERFORMANCE (Since Launch)



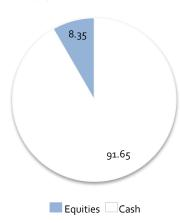
This document is not an offer of investment. Subscriptions for shares can only be made on the basis of the current literature and The RIO Club operates strictly on a referral only basis. Past performance is not a guide to future performance and there can be no assurance that the investment objective(s) will be met. The value of investments and the income from them can fall as well as rise and is not guaranteed. Investors may not get back the full amount invested. This investment is high risk and is very likely to experience volatility, it is designed for members who accept a high level of risk for a potential high gain over the mid to long term. Changes in the rates of exchange between currencies may cause the value of investments to diminish or increase. Current tax levels and reliefs may change and depending on individual circumstances this may affect the investment return. For further information please refer to the terms and conditions.

RIO STOCK TRADING USD

1 November 2022



ASSET ALLOCATION (%)

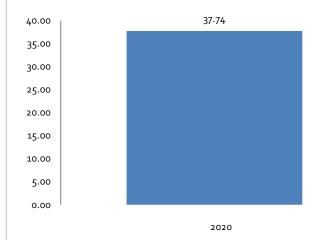


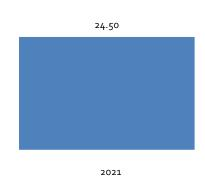
VOLATILITY & RISK (24 Months) Annualised Volatility 9.62% Return for Period 62.87% Best Monthly Return 7.11% Worst Monthly Return -1.59% Risk / Reward Ratio 39.54:1

The risk/reward calculation is a division of net profit (the reward) by the price of your maximum risk. Any investor should determine their acceptable risk, but it is always best to be more conservative with risk than aggressive with reward.

MONTHLY PERFORMANCE FIGURES (%) 2019 2022 2020 2021 1.16 1.09 -1.28 January -0.56 -0.25 3.53 February 1.07 1.30 2.58 March 1.10 1.72 3.84 April 11.02 1.48 4.30 May 4.13 1.20 2.25 June 1.96 1.32 2.14 July 2.35 -1.59 August 1.71 September 0.16 0.73 0.45 1.40 4.21 October 2.12 November 7.11 1.28 December 0.32 4.73 1.11

PERFORMANCE FOR CALENDER YEARS (%)





This document is not an offer of investment. Subscriptions for shares can only be made on the basis of the current literature and The RIO Club operates strictly on a referral only basis. Past performance is not a guide to future performance and there can be no assurance that the investment objective(s) will be met. The value of investments and the income from them can fall as well as rise and is not guaranteed. Investors may not get back the full amount invested. This investment is high risk and is very likely to experience volatility, it is designed for members who accept a high level of risk for a potential high gain over the mid to long term. Changes in the rates of exchange between currencies may cause the value of investments to diminish or increase. Current tax levels and reliefs may change and depending on individual circumstances this may affect the investment return. For further information please refer to the terms and conditions.